DDS Nanoparticle RION for Medical Oligonucleotides

~ Nanocarrier-free DDS for High Drug Tumor Accumulation ~

KEY INVENTION

This is the invention related to the nanoparticle preparation technology for a nanocarrier-free DDS using self-assembly of oligonucleotides by chemical modifications of the sense chains.

Discovery of A Novel DDS Technology for High Drug Tumor Accumulation!

c.f. Disadvantages of Current Nano Carriers and Advantage of Nanoparticle RION

[Current Nano Carriers such as LNP]

- High Liver Accumulation (> 90%)
- Low Stability in Blood (< 15 minutes)
- Low API Loading (< 5%)
- Side Effects by Carriers

(other than API)



[Nanoparticle RION]

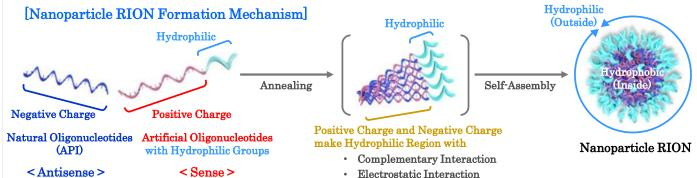
- High Tumor Accumulation (ND in Liver)
- High Stability in Blood (> 2 hours)
- High API Loading (only Oligonucleotides)
- Nanoparticles by Oligonucleotides (No Carrier)

SUMMARY of INVENTION

The oligonucleotides are annealed and self-assembled by a hydrophilic group introduction and a chemical modification so that the electric charge of the sense chain is made positive.

A nanoparticle RION is prepared so that the hydrophobic units are oriented to inside and the hydrophilic units are outside.

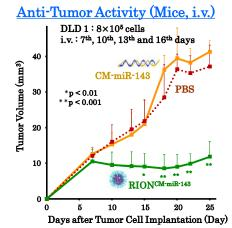
20~100 nm



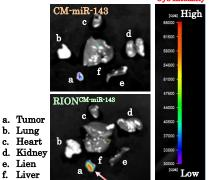
COMPARISON with and ADVANTAGE over CURRENT TECHNOLOGY

[Efficacy of Nanoparticle RION]

The trials by "RIONCM-miR-143" prepared based on a chemically modified microRNA-143 (CM-miR-143) that inhibits the RAS signaling pathways in cancer



Tumor Accumulation



Comparison with LNP

	RION	LNP¹)
Stability in Blood ²⁾ (HDP, i.v.)	2.4 h	< 15 min.
Live Accumulation 2) (24 hours)	N.D.	91.4%
API Content Rate (Weight%/Particle)	16.8%	4.0%

- Onpattro[®] Intravenous Drip Journal of Controlled Release, 235, 236-244 (2016)

RION^{CM-miR-143} shows a high anti-tumor activity and tumor accumulation, and a superior stability in blood to and higher API content rate than the current technologies.

APPLICATION expeted

© Application for DDS of New Oligonucleotides such as for cancers, neural diseases or immunity disorder

Inventor: Noriko Miyamoto (Lecturer, Aichi Institute of Technology) Licensable Patent

d.

Lien

Title of Invention: Int. Pub. No.:

Artificial Oligonucleotides and Delivery Method of Oligonucleotides using the Same WO2022230990

Contact: IP Management & Licensing Group,

Department of Intellectual Property Management, JST

URL) www.jst.go.jp/chizai/ TEL) +81-3-5214-8486 email) license@jst.go.jp

High Tumor Accumulation